


MONTHLY MEMBERSHIP PROGRESS REPORT

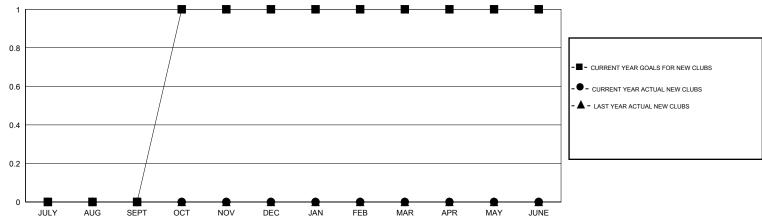
District 14 F

Results as of: 2/28/2017

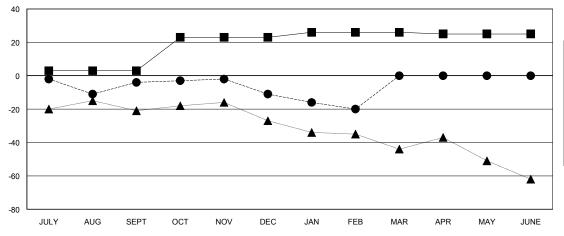


Clubs RESULTS FOR 2016-2017				Members RESULTS FOR 2016-2017			
JULY/AUG/SEPT	0	0	0	JULY/AUG/SEPT	3	17	21
OCT/NOV/DEC	1	0	0	OCT/NOV/DEC	20	21	28
JAN/FEB/MAR	0	0	0	JAN/FEB/MAR	3	20	29
APR/MAY/JUNE	0	0	0	APR/MAY/JUNE	-1	0	0





GOALS AND ACTUAL MEMBERS CUMULATIVE



- ■ - NEW MEMBER GROWTH NET GOAL
- ● - NEW MEMBER GROWTH ACTUAL
- ▲ - LAST YEAR MEMBERSHIP ACTUAL

DROPPED CLUBS: 0	
DROPPED MEMBERS	
DECEASED	14
CLUB CANCELLED	0
OTHER	64
TOTAL	78

27 CLUBS OF 41 ADDED 1 OR MORE	GENDER DISTRIBUTION		
NEW MEMBERS	MALE	930 (80.17%)	
	FEMALE	230 (19.83%)	
CLICK HERE FOR CUMULATIVE	TOTAL FAMILY UNIT MEMBERS		207
MEMBERSHIP DATA			106

DUES

FAMILY MEMBERS PAYING HALF

106